## Elegant special cases of Van Aubel's theorem

## VICTOR OXMAN and MOSHE STUPEL

Van Aubel's theorem for quadrilaterals concerns any quadrilateral on whose sides squares are constructed<sup>\*</sup>. The theorem states that the segments connecting the centres of the squares lying on opposing sides are equal and perpendicular. In other words, PR is equal and perpendicular to SQ, as shown in Figure 1. The theorem also holds for non-convex quadrilaterals, as shown in Figure 2, and for a self-intersecting quadrilateral, as shown in Figure 3. The squares may be constructed outwards (Figure 1) or inwards (Figure 4) on the quadrilateral. The theorem holds even when the quadrilateral degenerates into a triangle, a straight segment, and even two connected segments.

Van Aubel's theorem for quadrilaterals has different proofs, including some using elementary geometry [2, 3, 4, 5].

In Figures 5-17 we give examples of different arrangements of 3 or 4 squares, where in each arrangement PR is equal and perpendicular to SQ. The example in Figure 18 demonstrates the fact that if the centres of the squares constructed on one pair of opposing sides of the quadrilateral (points Q and S) coincide, then so do the centres of the squares constructed on the other pair (points P and R). The examples of Van Aubel's degenerate quadrilateral in Figures 5, 6, 9 and 10 are found in [6, p. 179]. The rest of the examples are original, and their goal is to enrich a subject that has fascinated many geometers for many years. We are certain that the reader will find some additional elegant cases of the theorem and so emphasise the beauty geometry.

For each example, it is quite easy to find mathematical proofs that segments PR and SQ are equal in length and perpendicular using different methods (Euclidean geometry, trigonometry, analytic geometry, vector analysis, complex analysis). It is interesting and pleasing to note that each example represents a particular case of Van Aubel's theorem, and the reader can be easily convinced of this. Quadrilateral *ABCD* is marked in bold black. In Figures 5-9 the quadrilateral degenerates into a segment, in Figures 10-11 it degenerates into a triangle, in Figures 12-15 it degenerates into a triangle with a segment, and in Figure 17 it degenerates into two connected segments. If one knows the theorem, in order to prove the correctness in each example, one can cite the theorem without having to give a proof requiring the use of mathematical tools and other theorems.

In conclusion we suggest two nice quickies (the answers are obtained immediately by the use of Van Aubel's theorem). Given an isosceles trapezium with the parallel sides AB = a, CD = b and with height h.

<sup>\*</sup> Van Aubel is also well-known for a theorem about ratios and Cevians. Both are mentioned in [1].

- Find the distance QS between the centres of the squares lying on the 1. legs of the trapezium – see Figure 19 (the answer is:  $\frac{1}{2}(a + b) + h$ ).
- Find the distance QS between the centres of the squares lying on the 2. diagonals of the trapezium – see Figure 20 (the answer is:  $\frac{1}{2}(a-b) + h$ ).

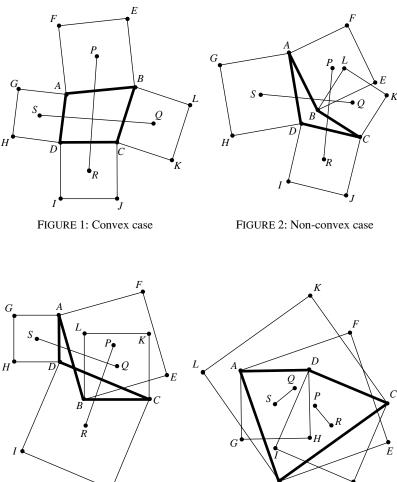


FIGURE 3: Self-intersecting case

FIGURE 4: Squares internally

Ε

В

0 L

E

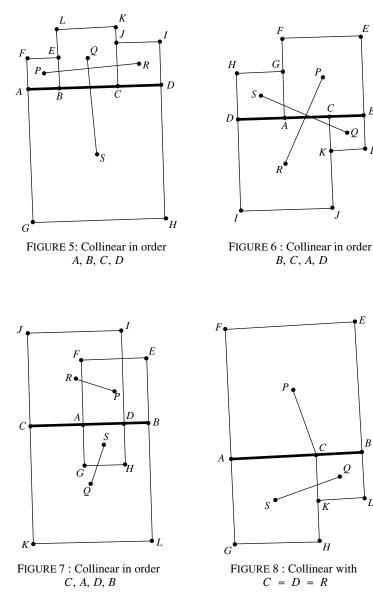
В

L

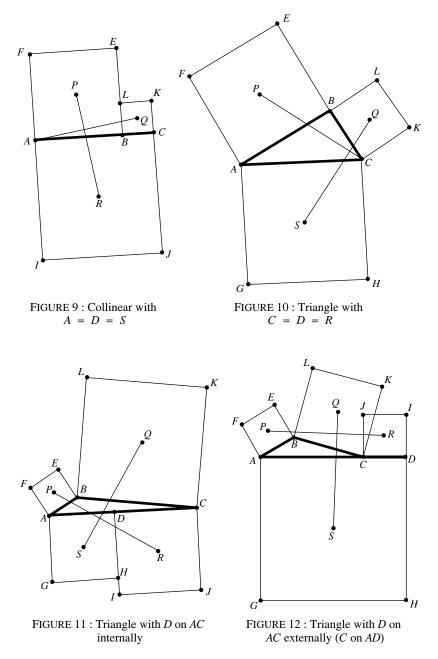
0

K

Н







Downloaded from https://www.cambridge.org/core. Universitas Riau, on 04 Feb 2020 at 02:32:45, subject to the Cambridge Core terms of use, available at https://www.cambridge.org/core/terms. https://doi.org/10.1017/mag.2015.34

259

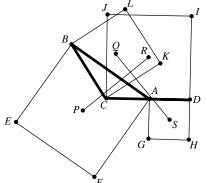


FIGURE 13 : Triangle with *D* on *AC* externally (*A* on *CD*)

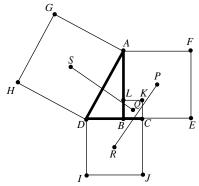


FIGURE 14: Two right triangles ABC and ABD

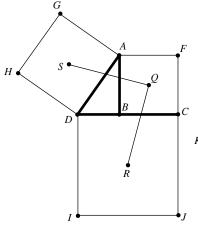


FIGURE 15: Two right triangles ABC and ABD (Q = P)

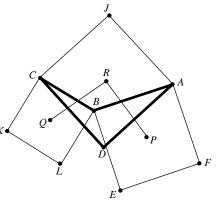


FIGURE 16: Non-concave case with Da right-angle and CD = AD

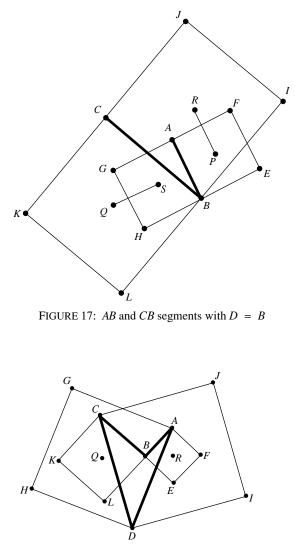
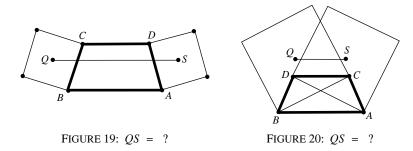


FIGURE 18: Degenerate case when Q = S and R = P



## References

- 1. G. Leversha, Crossing the bridge, UKMT (2008).
- 2. Y. Nishiyama, The beautiful geometric theorem of Van Aubel, *International Journal of Pure and Applied Mathematics*. **66** (1) (2011) pp. 71-80.

available at www.ijpam.eu/contents/2011-66-1/index.html

- 3. J. R. Silvester, Extensions of a theorem of Van Aubel, *Math. Gaz.* **90** (March 2006) pp. 2-12.
- 4. M. de Villiers, Dual generalisations of Van Aubel's theorem, *Math. Gaz.* **82** (November 1998) pp. 405-412.
- 5. I. M. Yaglom, *Geometric transformations* I, New York: Random House (1962).
- 6. M. Gardner, *Mathematical circus*, Vintage (1981).

doi:10.1017/mag.2015.34

VICTOR OXMAN

Western Galilee College, P.O.B. 2125, Acre 24121, Israel e-mail: victor.oxman@gmail.com MOSHE STUPEL Shaanan College,P.O.B. 906, Haifa 26109, Israel e-mail: stupel@bezeqint.net